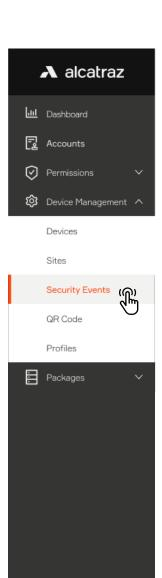


Security Events



Overview

Security Events are displayed in the Alcatraz Al Admin Portal for

- Enrollment auto-enrollment or manual enrollment
- Authentication Single, Face-Only, Two Factor or Three Factor Authentication
- Tailgating Intelligence tailgating, crossing or unauthorized entry

When an event occurs at the Rock, the corresponding security event will be displayed in the Alcatraz Al Admin Portal in real time if network connections are healthy. In the case of any network disruptions, events will be queued in the Rock and will sync with the Alcatraz Al Admin Portal when connections are re-established. The Rock is capable of queuing thousands of events but there will be potential loss of events if the connection is down for a long period of time.

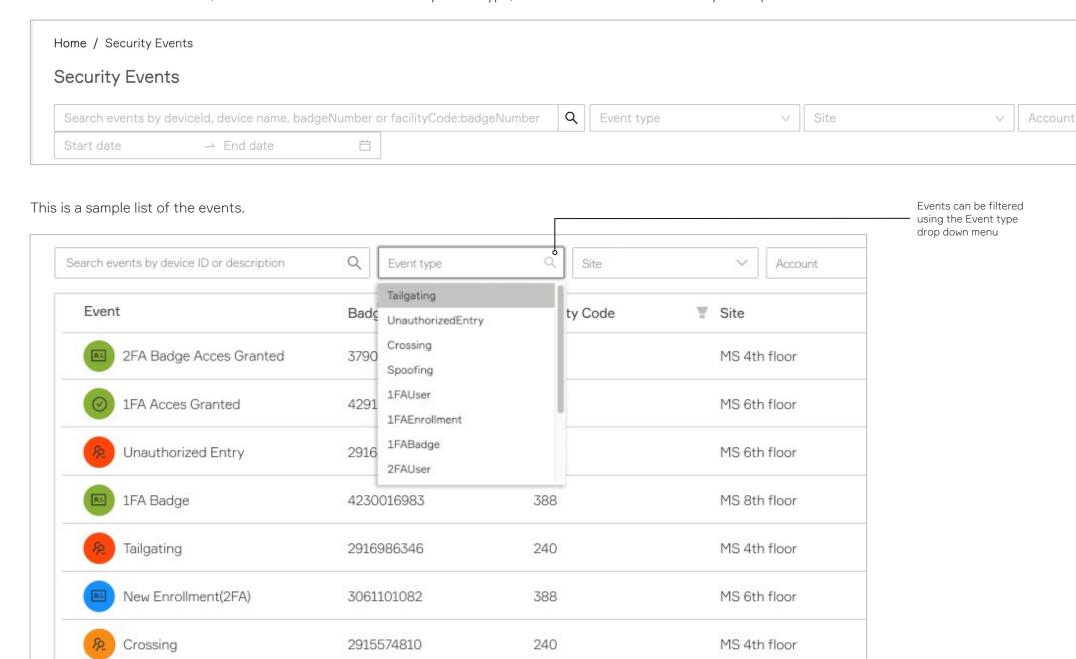
V

However, any security events displayed in the portal cannot be deleted.

Viewing Security Events

Security events can be viewed by navigating to Device Management -> Security Events.

In addition to the search bar, a number of filters are available by Event type, Site or Account to conveniently look up events.

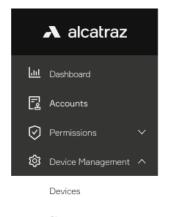


The table summarizes the security events displayed in the Alcatraz Al Admin Portal and the sequence of icons that can be observed on the Rock's display.

Event	Event Trigger	Rock mode	Display Icons
New Enrollment	A user swiped a badge for auto-enrollment. 4-6 events will be displayed before the user is fully enrolled.	1FA with auto-enrollment	$\mathbb{Q} \equiv \longrightarrow \mathbb{Q} \equiv$
New Enrollment(2FA)	A user manually enrolled at an enrollment station. One event for each user that is successfully enrolled.	enrollment	
1FA Access Granted	A user has been authenticated.	1FA 1FA face-only	$ \begin{array}{c} $
1FA Badge Presented	A user swiped their badge for entry.	1FA	$\mathbb{Q}\equiv$ \to $\mathbb{Q}\equiv$
② 2FA Access Granted	A user authenticated in 2FA – face and badge match.	2FA	$\frac{1}{2\mathbb{R}} \rightarrow \frac{1}{2\mathbb{R}} \rightarrow \frac{1}{2\mathbb{R}}$

Event	Event Trigger	Rock mode	Display Icons
② 2FA Access Granted	Also seen for 3FA using face, badge and pin A user authenticated in 2FA - face and badge match. User then enters PIN. Badge and PIN are sent to the ACS. ACS must be configured to accept a badge and PIN.	2FA	$\frac{1}{2\mathbb{R}} \rightarrow \frac{1}{2\mathbb{R}} \rightarrow \frac{1}{2\mathbb{R}}$
2 2FA Face Badge Mismatch	The authenticated face and the swiped badge did not match.	2FA	$ \begin{array}{c} \downarrow \\ \downarrow \\ \downarrow \\ \uparrow \\ \text{*animation of green and red} \end{array} $
② 2FA Access Granted	A user entered with a mask and swiped their badge.	mask	
Mauthorized Entry	A person gained entry that could not be authenticated.	All	
© Crossing	Unknown crosser - an unknown person gained entry when a user exited the door.	All	
& Crossing	Known crosser - an enrolled user gained entry when a user exited the door.	All	
% Tailgating	Unknown tailgater - an unknown person gained entry by tailgating a user.	All	
7 Tailgating	Known tailgater - an enrolled user gained entry when tailgating a user.	All	
? Tamper Reader Detected	The Reader has been removed from the wall.	All	
? Tamper Reader Restored	The Reader has been restored on the wall.	All	
? Tamper Device Detected	The Rock has been removed from the wall.	All	
? Tamper Device Restored	The Rock has been restored on the wall.	All	

Reference Configure Rock Mode guide to change the mode for the Rock.



Sites

Security Events

QR Code

Profiles



Tailgating Examples

This example shows a known tailgater followed a user with badge number 3261004110.

7 Tailgating	3261004110	240
1FA Access Granted	3261004110	240

This example shows an unknown tailgater followed user with badge number 2916986346.

Tailgating	2916986346	389
O 1FA Access Granted	2916986346	389

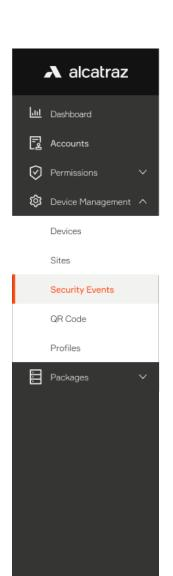
A user followed another user but is not considered a tailgater. This person stopped to be authenticated.

○ 1FA Access Granted	3261004110	389
O 1FA Access Granted	2916986346	389

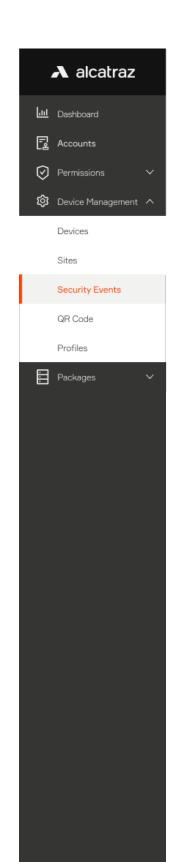
This example shows four tailgaters, where two known tailgaters were spotted among the group.

7 Tailgating	2915437722	147
Tailgating	2915437722	147
<u>A</u> Tailgating	2915437722	147
<u>A</u> Tailgating	2915437722	147
1FA Access Granted	2915437722	147

Note: Known tailgaters are displayed in scenarios where the user does not pause to authenticate but follows an authenticated person quickly. If the tailgater pauses to authenticate, an Access Granted event would be displayed rather than a tailgating event.

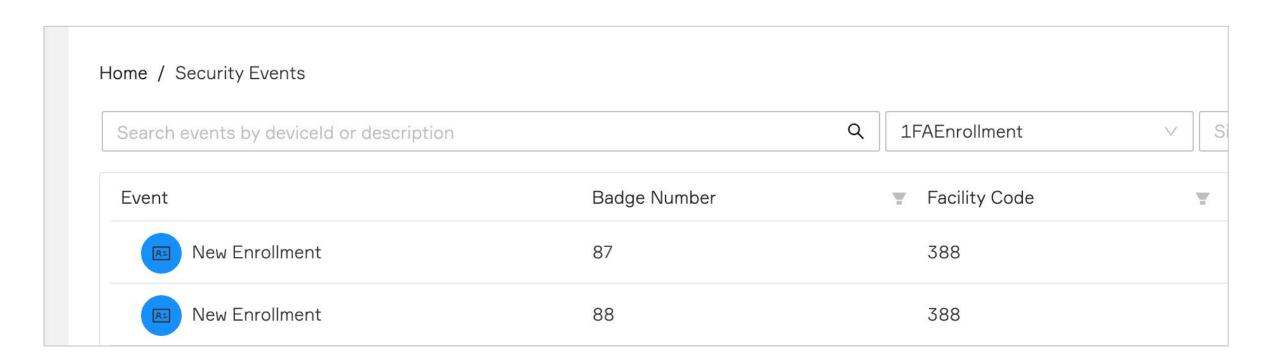


Note: Known tailgaters are displayed in scenarios where the user does not pause to authenticate but follows an authenticated person quickly. If the tailgater pauses to authenticate, an Access Granted event would be displayed rather than a tailgating event.

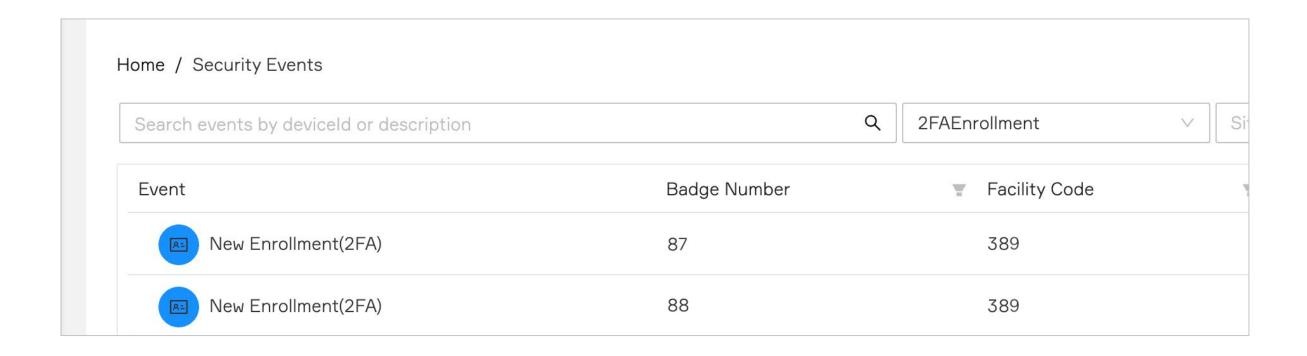


Enrollment

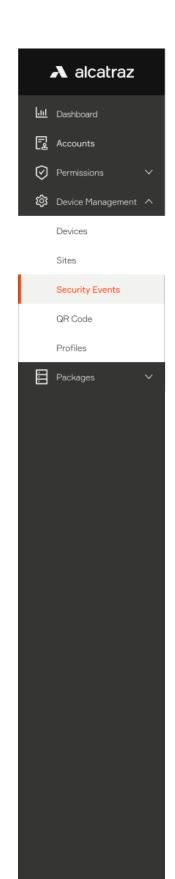
New Enrollment – a user is auto-enrolling with the Rock



New Enrollment(2FA) – user enrolled with a Rock that is dedicated as an enrollment station.



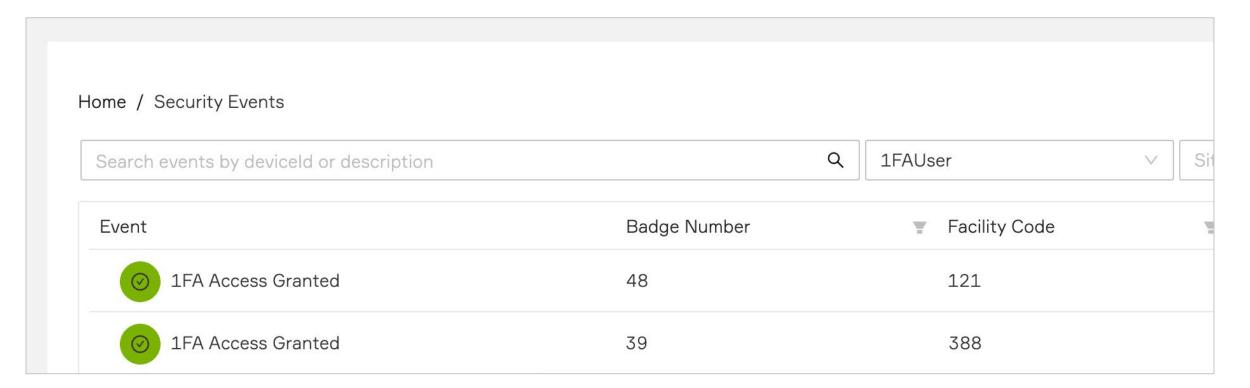




1FA Events

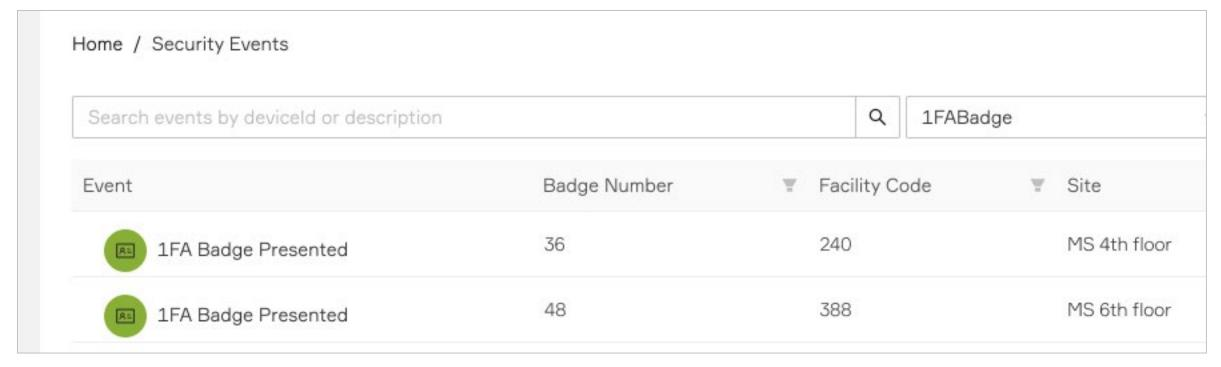
1FA Access Granted – an enrolled user was authenticated by the Rock.

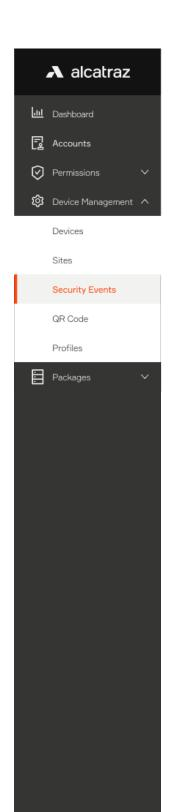
This is event is displayed for Rocks operating in 1FA and 1FA face only mode.



1FA Badge Presented - a user presented a badge to the tethered badge reader.

This is event is displayed for Rocks operating in 1FA mode.



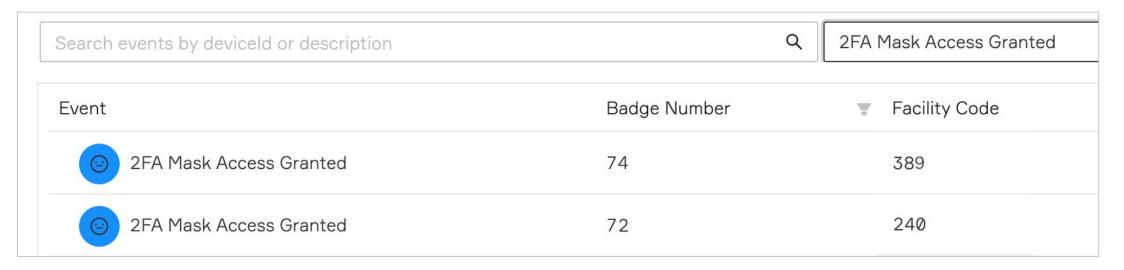


2FA Events

2FA Access Granted – an enrolled user was authenticated by the Rock in 2FA

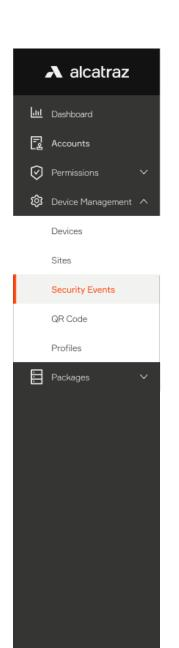
Search events by deviceld or description Q 2FAUser		
Event	Badge Number	▼ Facility Code
② 2FA Access Granted	52	240
② 2FA Access Granted	71	240

2FA Mask Access Granted – a user was granted access with the Rock in Mask Enforcement mode



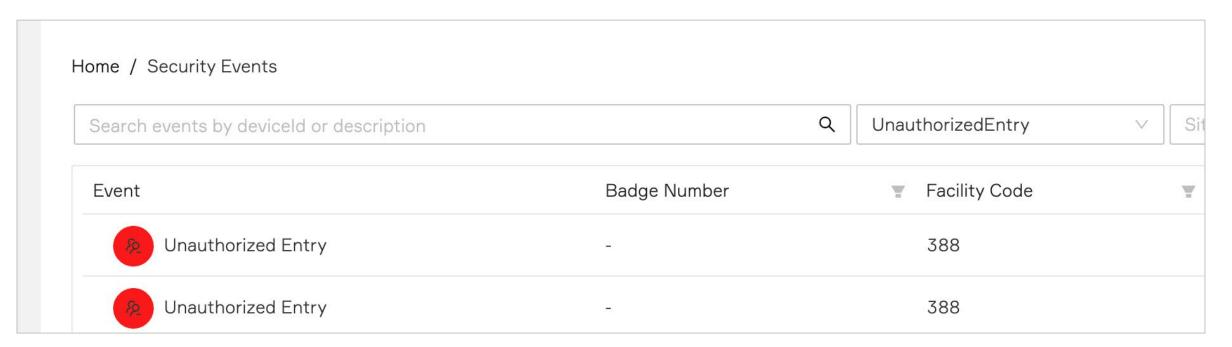
2FA Face Badge Mismatch – a user credential face and badge does not match face

Search events by deviceld or description		Q 2FAFaceBadgeMismatch	
Event	Badge Number	▼ Facility Code	▼ Site
2FA Face Badge Mismatch	42	388	Devi
2FA Face Badge Mismatch	30	388	Devi

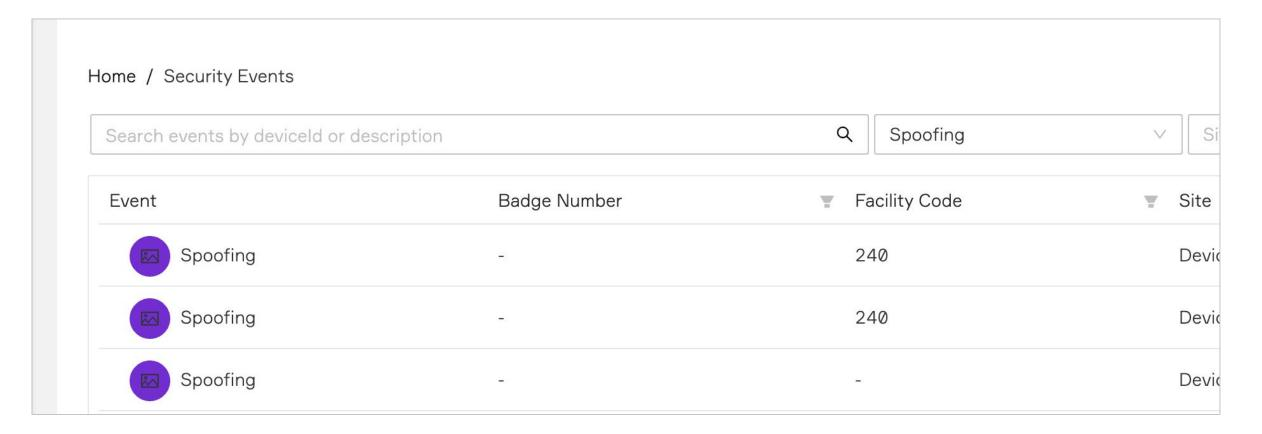



Unauthorized Entry and Spoofing

Unauthorized entry – a person that cannot be authenticated gained entry.



Spoofing – a person is intentionally trying to trick the Rock into believing a face is real





Crossing

Crossing – a user exits the door and another person gained entry. This person crosses the person leaving before the door closes could be an enrolled user or unknown person.

Orange = enrolled user Red = unknown person

